



Setting up Spark AR

Setting Up Spark AR

- On your laptop go to <https://sparkar.facebook.com/ar-studio/> (you do not need a facebook account to download)

✕ sparkar.facebook.com/ar-studio/ ☆ 

 Spark AR


[Features](#) [Inspiration](#) [Learn](#) [Blog](#) [Manage Effects](#) [Download](#)

SPARK AR UPDATES

Brand new features. All-new possibilities.

Our latest update simplifies the creation of AR effects — and our new capabilities open up fresh AR experiences on Instagram.

Read More



- Follow the instructions to Install Spark AR
- You will also need to install Spark AR player on your mobile device in order to view your AR project
- Go to the App store and search for Spark AR Player, download
- You are now ready to make your first project

Revision #3

Created 5 February 2020 17:55:35 by Alejandro Escobar

Updated 14 November 2023 12:29:31 by Alejandro Escobar